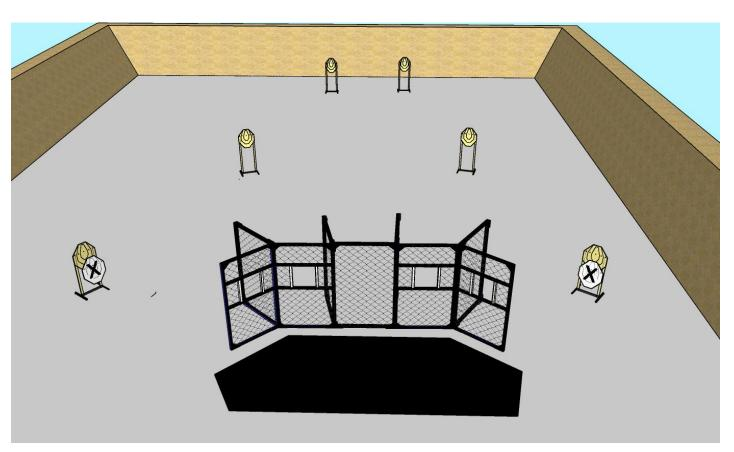
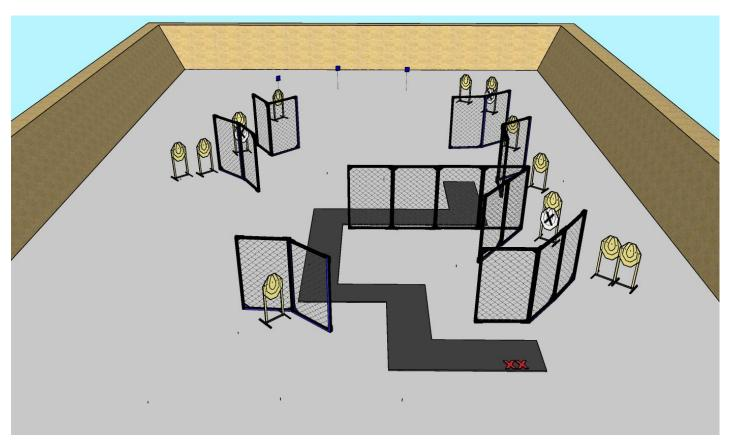
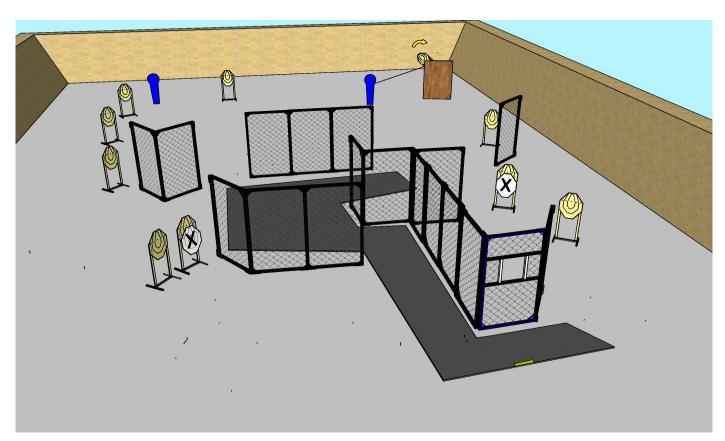
stage 1				
	12	6		
Number of rounds to be scored:	12			
Targets:	6 IPSC Targets			
Start position:	Standing anywhere			
Handgun Ready Condition				
Time Start:	Audible signal			
Procedure:	After start signal engage all the targets from designated area			
Safety angles:	90 degrees left/right, F	ligh of top of the back	top	



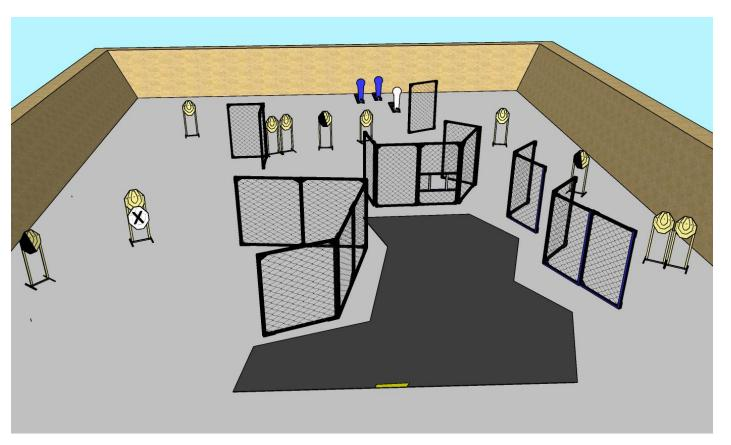
stage 2					
	27	12		3	
Number of rounds to be scored:	27				
Targets:	12 IPSC Targets, 3 IPSC metal plates				
Start position:	Standing on mark				
Handgun Ready Condition	Handgun Ready Condition				
Time Start:	Audible signal				
Procedure:	After start signal engage all the targets from designated area				
Safety angles:	90 degrees left/right, High of top of the backtop				



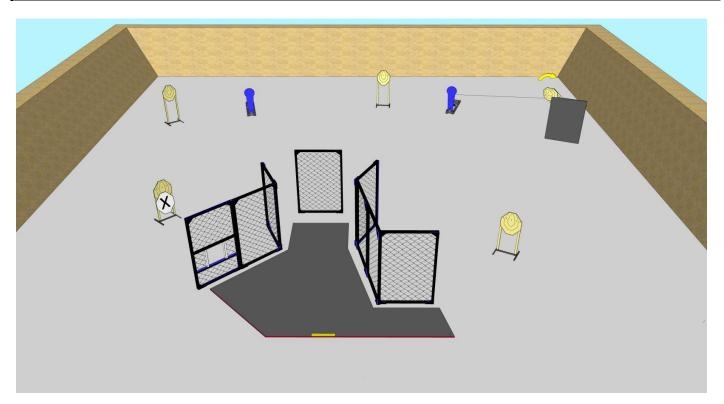
stage 3				
	22	10	2	
Number of rounds to be scored:	22	Donnors		
Targets: Start position:	10 IPSC Targets, 2 IPSC Poppers Standing on mark			
Handgun Ready Condition				
Time Start:	Audible signal			
Procedure:	After start signal engage all the targets from designated area Popper P1 activates moving target. All moving targets remains visible at the end of the movement.			
Safety angles:	90 degrees left/right, F			



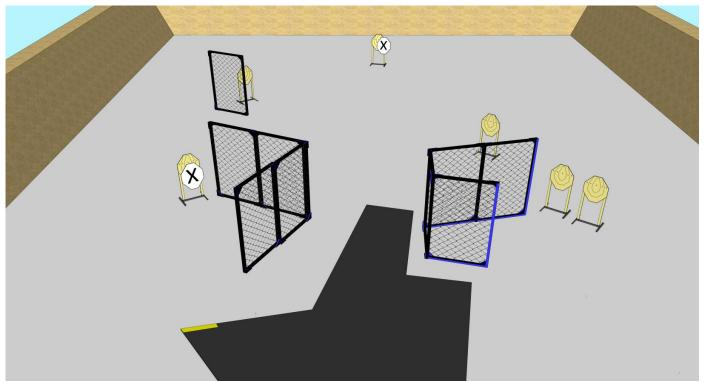
stage 4				
	24	11	2	
Number of rounds to be scored:	24			
Targets:	11 IPSC Targets, 2 IPSC Poppers			
Start position:	Standing on mark			
Handgun Ready Condition				
Time Start:	Audible signal			
Procedure:	After start signal engage all the targets from designated area			
Safety angles:	90 degrees left/right, H	ligh of top of the back	top	



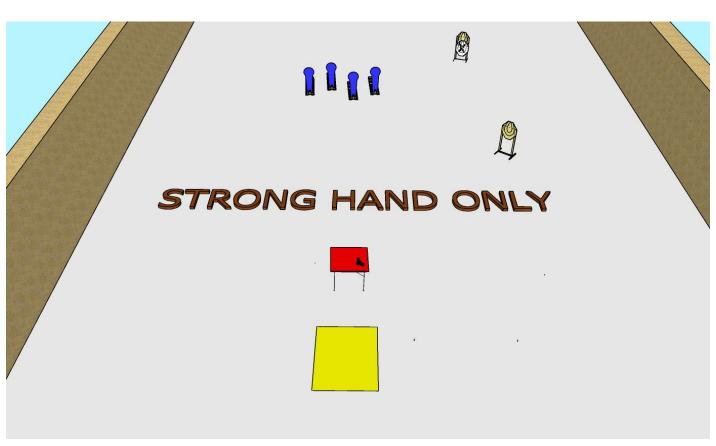
stage 5					
	12	5	2		
Number of rounds to be scored:	12				
Targets:	5 IPSC Targets, 2 IPSC Poppers				
Start position:	Standing on mark				
Handgun Ready Condition					
Time Start:	Audible signal				
Procedure:	After start signal engage all the targets from designated area Popper P1 activates moving target All moving targets remains visible at the end of the movement.				
Safety angles:	90 degrees left/right, F				



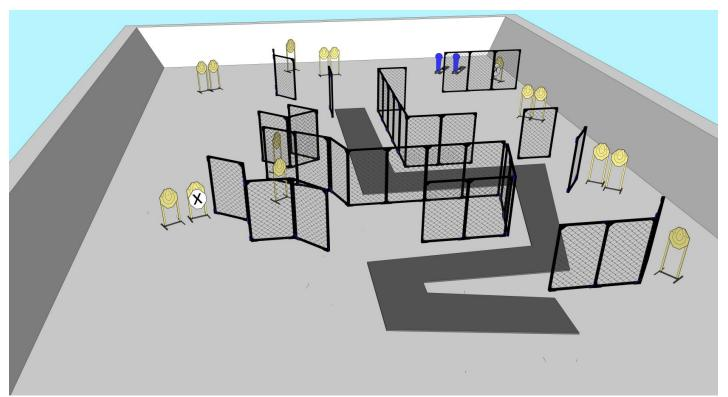
stage 6				
	12	6		
Number of rounds to be scored:	12			
Targets:	6 IPSC Targets			
Start position:	Standing on mark			
Handgun Ready Condition				
Time Start:	Audible signal			
Procedure:	After start signal engage all the targets from designated area			
Safety angles:	90 degrees left/right, H	ligh of top of the back	stop	



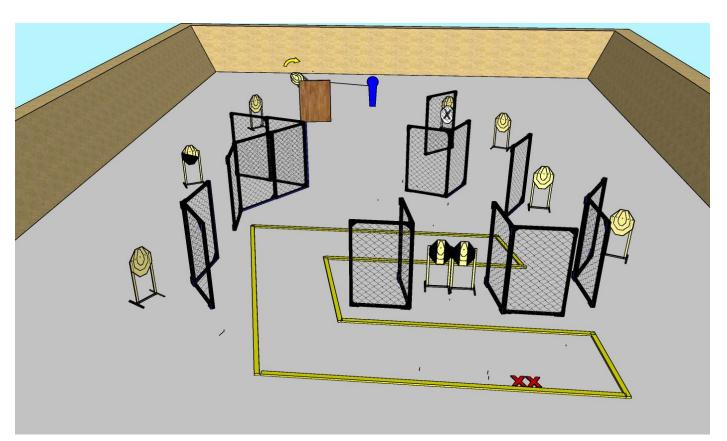
stage 7					
	8	3	4		
Number of rounds to be scored:	8				
Targets:	2 IPSC Targets, 4 IPSC Poppers				
Start position:	Standing anywhere				
Handgun Ready Condition	Gun loaded on the table				
Time Start:	Audible signal				
Procedure:	After start signal engage all the targets from designated area STRONG HAND ONLY				
Safety angles:	90 degrees left/right, F	ligh of top of the back	stop		



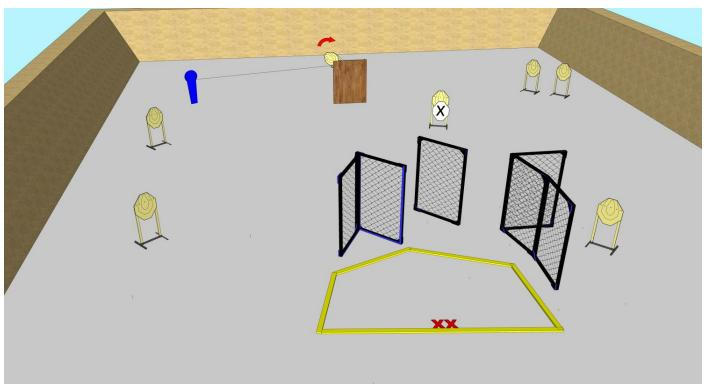
stage 8				
	32	15	2	
Number of rounds to be scored: Targets:	32 15 IPSC Targets, 2 IPSC	Poppers		
Start position:	Standing anywhere			
Handgun Ready Condition Time Start: Audible signal				
Procedure:	After start signal engage all the targets from designated area			
Safety angles:	90 degrees left/right, F	ligh of top of the back	sstop	



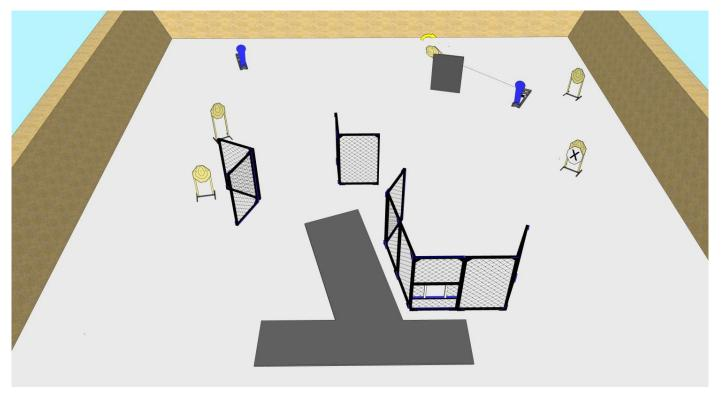
stage 9				
	21	10	1	
Number of rounds to be scored:	21			
Targets:	10 IPSC Targets, 1 popper			
Start position:	Standing on mark			
Handgun Ready Condition				
Time Start:	Audible signal			
Procedure:	After start signal engage all the targets from designated area			
Safety angles:	90 degrees left/right, F	ligh of top of the back	stop	



stage 10				
	15	7	1	
Number of rounds to be scored:	15			
Targets:	7 IPSC Targets, 1 IPSC Poppers			
Start position:	Standing on mark			
Handgun Ready Condition				
Time Start:	Audible signal			
Procedure:	After start signal engage all the targets from designated area Popper P1 activates moving target. All moving targets remains visible at the end of the movement.			
Safety angles:	90 degrees left/right, F			



stage 11				
	12	5	2	
Number of rounds to be scored:	12			
Targets:	5 IPSC Targets, 2 IPSC Poppers			
Start position:	Standing anywhere			
Handgun Ready Condition	<u> </u>			
Time Start:	Audible signal			
Procedure:	After start signal engage all the targets from designated area			
Safety angles:	90 degrees left/right, H	ligh of top of the back	ktop	



stage 12				
	9	3	3	
Number of rounds to be scored:	9			
Targets:	3 IPSC Targets, 3 IPSC Poppers			
Start position:	Standing anywhere			
Handgun Ready Condition	<u> </u>			
Time Start:	Audible signal			
Procedure:	After start signal engage all the targets from designated area Popper P1, P2, P3 activates moving target T1,T2, T3 All moving targets remains visible at the end of the movement.			
Safety angles:	90 degrees left/right, F			

